

If you are teaching a character trait lesson soon, then you might be interested in these low prep / no prep resources to help students build character trait vocabulary and understand character traits within text.









Save over 30% when you buy this <u>Character Traits Bundle</u>, full of reading passages, task cards, games, and no prep activities!

You might also like some of these free character trait resources:

- Free Character Trait Lists
- Character Trait Slideshow
- 6 Ways to Build Character Trait Vocabulary
- A Free Character Trait Slideshow
- Higher Order Thinking Questions for Teaching Character Traits

Character Traits

Report Card Graphic Organizer

Choose two characters from the story you read. Think about what character traits they displayed. Then, fill in a report card for the characters below.

Character Trait

Grade

's Report Card

Evidence

's Report Card **Character Trait** Grade **Evidence**

Character Traits

Report Card Graphic Organizer

Think about the characters from the story you read. Use that information to fill in the chart below.

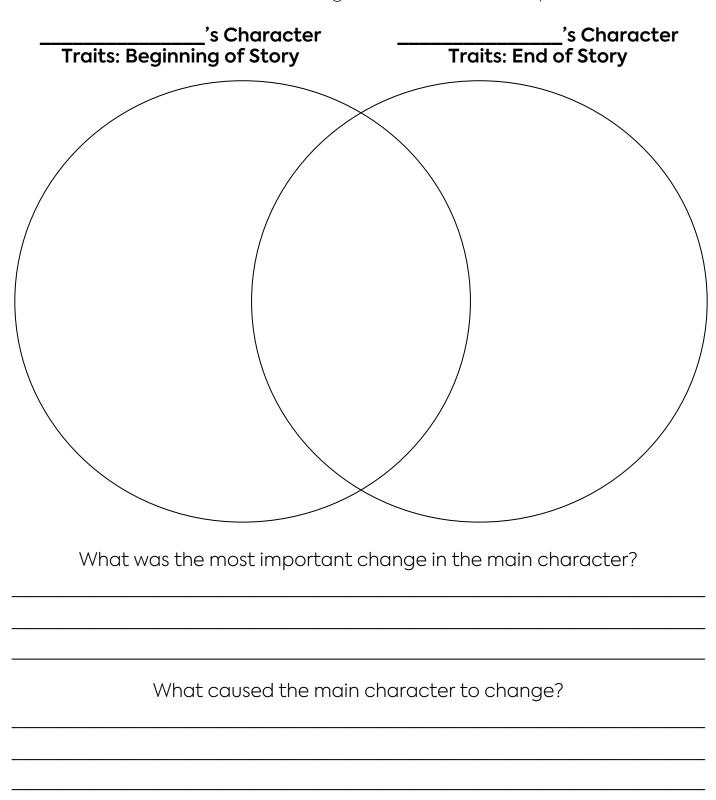
Character	Trait	Evidence

Which character are you most like? Why?

Character Traits

Report Card Graphic Organizer

In the story you just read, think about how the main character's traits changed from the beginning of the story to the end of the story. Use that information to fill in the Venn Diagram and answer the questions below.



Thank You!

Feel free to contact me with questions or comments: kalena.baker@teachingmadepractical.com

Get practical teaching tips, updates on new resources, activity ideas, and free sub plans here.



Follow Me On:







Terms of Use

© 2015 Kalena Baker: Teaching Made Practical. Updated 2021. All rights reserved. By copyright law, the download of this product entitles one teacher the use of the digital and printed files for a single classroom. Files are not to be shared or published (including being displayed on a website) in any way without direct permission from the author, Kalena Baker.

Thank you to these font and clip artists!

